Placement Types for Youth in Foster Care on June 30, 2023

Blacement Tyme		A	Age in Years	\$		Total
Placement Type	0-1 YO	2-6 YO	7-12 YO	13-17 YO	18 YO	Total
Adoptive Home (Foster Parent)	35	55	39	20	1	150
Adoptive Home (Relative)	4	16	12	9		41
Alcohol/Drug Treatment Facility	1					1
County Office Overnight Stay	1			3		4
Court Ordered Parent	5	11	16	14		46
Court Ordered Unlicensed Non-Relative	4	7	6	23	2	42
Court Ordered Unlicensed Relative	71	82	114	123	8	398
DDSN Community Training Home					1	1
DDSN Residential Facility				2		2
DJJ Facility				13		13
DMH Psychiatric Hospital (Non-Temporary - 30 days or more)						0
Foster Home	338	283	281	189	35	1,126
Foster Home (Relative)	100	106	144	125	11	486
Group Home - Includes DJJ, SIL, and Child Caring Institution	1	1	28	357	71	458
Hospital (Non-Temporary - 30 days or more)	1		1		1	3
Kinship Caregiver	7	4	5	3		19
Non-DMH Psychiatric (Non-Temporary - 30 days or more)						0
Other Adoptive Home	1		2	1		4
Pre-Adoptive Home	7	5	18	12	1	43
Psychiatric Residential Treatment Facility			11	51		62
School/College (No Board Payments)				1	2	3
Therapeutic Foster Home	119	167	301	264	42	893
STATE TOTAL	695	737	978	1,210	175	3,795

SCDSS - Accountability, Data, and Research Division (data from CAPSS on August 1, 2023)

South Carolina Department of Social Services

Placement Categories for Youth in Foster Care on June 30, 2023

SCDSS - Accountability, Data, and Research Division (data from CAPSS on August 1, 2023)

Placement Type		l	Age in Years	5		Total
Flacement Type	0-1 YO	2-6 YO	7-12 YO	13-17 YO	18 YO	TOtal
Foster Home	457	450	582	453	78	2,020
Kinship/Fictive Kinship care	191	226	297	297	21	1,032
Congregate care	1	1	39	408	71	520
Pre-adoptive	43	60	59	33	2	197
Other / Specialized	3	0	1	19	3	26
STATE TOTAL	695	737	978	1,210	175	3,795

	Sc	outh Caro	lina Depa	artment o	f Social S	ervices					
Placement Types for Youth in	Foster (Care on	the las	st day o	f the St	tate Fis	cal Yea	ır			
	SCDS	S - Accou	ntability.	Data, and	d Resear	ch (last F	Y from da	ata from (CAPSS of	n August	1, 2023)
				·		,				Ū	, ,
Placement Type	SFY13	SFY14	SFY15	SFY16	SFY17	SFY18	SFY19	SFY20	SFY21	SFY22	SFY23*
Adoptive Home (Foster Parent)	91	54	89	135	113	107	112	95	120	170	150
Adoptive Home (Relative)	9	2	12	12	13	15	5	9	10	26	41
Alcohol/Drug Treatment Facility	6	1	1	2	2	1	7		2	0	1
Correctional Facility (Non-DJJ)	7	13	11	8	8	7	4	3	1	1	0
County Office Overnight Stay										1	4
Court Ordered Parent	31	24	39	49	26	12	27	44	44	46	46
Court Ordered Unlicensed Non-	10	13	16	13	9	21	23	32	40	40	42
Relative	10	15	10	15	9	21	23	32	40	40	42
Court Ordered Unlicensed Relative	150	145	241	214	173	220	275	316	301	340	398
DDSN Community Training Home	2	2			1	1	3	1	2	1	1
DDSN Residential Facility	0	2	1	1	1	1	1	1		1	2
DJJ Facility	14	9	11	16	10	11	21	13	13	7	13
DMH Psychiatric Hospital (Non-Temp	. 1		2	2	0	1				4	0
More Than 30 Days)	· ·		2	2	0	1				1	0
Emergency Shelter	108	65	75	36	4	6	1			0	0
Foster Home	1176	1246	1381	1413	1609	1858	1952	1896	1726	1358	1126
Foster Home (Relative)	19	30	36	34	37	33	30	105	260	467	486
Group Home - Includes DJJ, SIL, and	522	735	717	757	823	895	871	699	555	469	458
Child Caring Institution	522	135	/ 1/	151	023	090	0/1	699	555	409	400
Hospital (Non-Temp More than 30	1	6	1	4	4	2	7	7	6	11	2
Days)	'	0	1	4	4	2	1		0	11	3
Kinship Care										21	19
Maternity Home	0				0					0	0
Non DMH Psychiatric Hospital (Non-	0		1		2	1	3	1		4	0
Temp More than 30 Days)	0		1		2	1	3	1		1	0
Non-Supervised Independent Living	0				0						0
Setting	0				0					0	0
Other Adoptive Home	51	28	23	21	24	22	10	7	8	17	4
Pre-Adoptive Home	63	60	76	100	76	79	75	87	75	56	43
Residential Treatment Facility	112	58	76	81	74	64	67	65	84	69	62
School/College (No Board Payments)	6	9	10	9	2	3	1	2	1	6	3
Therapeutic Foster Home	927	1093	1041	1123	1115	1158	1095	963	958	957	893
TOTAL Children in Foster Care	3,306	3,595	3,860	4,030	4,126	4,518	4,590	4,346	4,206	4,066	3,795

Placement Type	SFY00	SFY01	SFY02	SFY03	SFY04	SFY06	SFY09	SFY10	SFY11	SFY12
Adoptive Home (Foster Parent)	0	0	0	0	0	0	134	148	324	88
Adoptive Home (Relative)	0	0	0	0	0	0	11	27	20	8
Alcohol/Drug Treatment Facility	1	5	9	8	7	4	11	4	6	4
Correctional Facility (Non-DJJ)	14	9	9	11	8	9	16	10	18	7
Court Ordered Parent	0	0	0	0	0	0	35	67	86	39
Court Ordered Unlicensed Non-	00	07	04	10		10		47	00	0
Relative	20	27	21	42	34	19	14	17	20	8
Court Ordered Unlicensed Relative	187	255	315	258	295	269	254	298	393	234
DDSN Community Training Home	4	4	4	2	2	2	2	1	1	1
DDSN Residential Facility	12	8	7	11	9	6	3	2	3	1
DJJ Facility	40	41	25	35	20	24	13	12	11	6
DMH Psychiatric Hospital (Non-Temp	15	15	10	8	7	17	5	3	2	1
More Than 45 Days)	15	15	10	8		17	5	3	2	1
Emergency Shelter	101	118	135	144	135	150	155	84	59	84
Foster Home	2,145	2,192	2,168	2,149	2,085	2,043	2,264	1,997	1023	1200
Foster Home (Relative)	72	59	51	79	70	67	36	22	30	32
Group Home - Includes DJJ, SIL, and	738	821	829	859	866	952	948	734	590	505
Child Caring Institution	1 30	021	029	009	000	952	940	/34	590	505
Hospital (Non-Temp More than 45	22	15	13	6	14	8	6	3		1
Days)	22	15	15	0	14	0	0	5		1
Maternity Home	4	7	6	4	2	4	2	1	1	0
Non DMH Psychiatric Hospital (Non-	26	19	16	6	8	8	0	0	0	0
Temp More than 45 Days)	20	19	10	0	0	0	0	0	0	0
Non-Supervised Independent Living	71	68	73	62	52	28	3	2	0	0
Setting	11	00	75	02	52	20	5	2	0	0
Other Adoptive Home	235	188	249	183	184	203	56	43	101	33
Other Residential Facility	3	5	19	17	20	24	1	0		0
Pre-Adoptive Home	95	96	104	106	106	112	109	138	120	81
Residential Treatment Facility	47	39	58	56	69	138	219	234	120	123
School/College (No Board Payments)	0	0	0	0	0	0	6	17	48	26
Temporary Event	12	10	2	0	0	0	0			0
Therapeutic Foster Home	763	767	795	846	927	978	1,064	981	885	873
Other								1		0
TOTAL Children in Foster Care	4,627	4,768	4,918	4,892	4,920	5,065	5,367	4,845	3,861	3,355

Placement Types for Youth in Foster Care on the last day of the State Fiscal Year - Number of Children

_		SCDS	SS - ACCOL	intability, L	Jata, and F	Research (last F Y fro	m data tro	m CAPSS	on Augus	t 1, 2023)	
Placement Type	SFY12	SFY13	SFY14	SFY15	SFY16	SFY17	SFY18	SFY19	SFY20	SFY21	SFY22	SFY23*
Foster Home	2,082	2,115	2,354	2,438	2,549	2,734	3,017	3,050	2860	2686	2316	2020
Kinship care	305	200	199	316	297	236	301	360	506	655	940	1032
Congregate care	756	775	892	902	910	924	965	939	764	639	538	520
Pre-adoptive Home	210	214	144	200	268	226	208	197	189	203	243	197
Other	2	2	6	4	6	6	27	44	27	23	29	26
Total	3,355	3,306	3,595	3,860	4,030	4,126	4,518	4,590	4,346	4,206	4,066	3,795

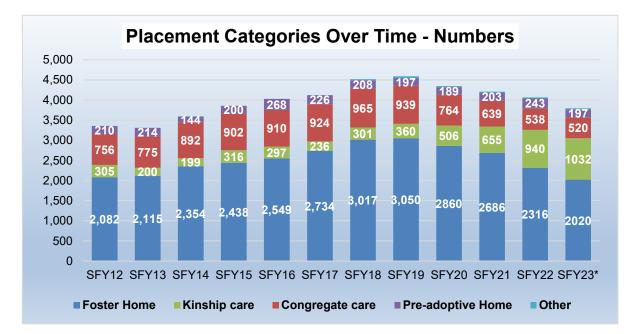
Placement Type	SFY00	SFY01	SFY02	SFY03	SFY04	SFY05	SFY06	SFY07	SFY08	SFY09	SFY10	SFY11
Foster Home	2,932	2,986	2,984	3,037	3,048	3,046	3,042	3,293	3,245	3,344	2,996	1,929
Kinship care	259	314	366	334	365	320	336	356	389	325	387	509
Congregate care	1,031	1,125	1,174	1,209	1,188	1,247	1,339	1,394	1,387	1,377	1,100	856
Pre-adoptive Home	330	284	353	289	290	335	315	334	365	310	356	565
Other	75	59	41	20	29	26	33	18	10	11	6	2
Total	4,627	4,768	4,918	4,889	4,920	4,974	5,065	5,395	5,396	5,367	4,845	3,861

Increase in the number of "Other" in SFY18 is due to a change in categorizing: most of the specialized Congregate Care settings were pulled out of Congregate Care and placed under Other--e.g. corrections, maternity homes, DDSN congregate care, hospitals, etc.

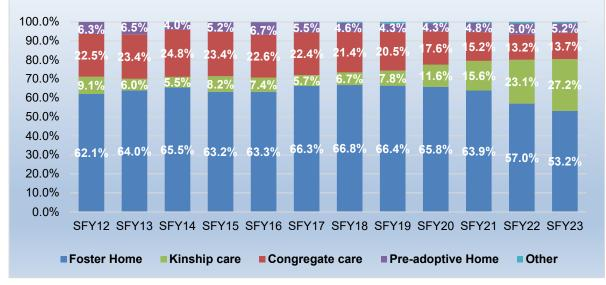
Placement Types for Youth in Foster Care on the last day of the State Fiscal Year - Percent of Children

Placement Type	SFY12	SFY13	SFY14	SFY15	SFY16	SFY17	SFY18	SFY19	SFY20	SFY21	SFY22	SFY23
Foster Home	62.1%	64.0%	65.5%	63.2%	63.3%	66.3%	66.8%	66.4%	65.8%	63.9%	57.0%	53.2%
Kinship care	9.1%	6.0%	5.5%	8.2%	7.4%	5.7%	6.7%	7.8%	11.6%	15.6%	23.1%	27.2%
Congregate care	22.5%	23.4%	24.8%	23.4%	22.6%	22.4%	21.4%	20.5%	17.6%	15.2%	13.2%	13.7%
Pre-adoptive Home	6.3%	6.5%	4.0%	5.2%	6.7%	5.5%	4.6%	4.3%	4.3%	4.8%	6.0%	5.2%
Other	0.1%	0.1%	0.2%	0.1%	0.1%	0.1%	0.6%	1.0%	0.6%	0.5%	0.7%	0.7%
Total	100.0%	100.0%	100.0%	100.0%	100.0%	100.0%	100.0%	100.0%	100.0%	100.0%	100.0%	100.0%

Placement Type	SFY00	SFY01	SFY02	SFY03	SFY04	SFY05	SFY06	SFY07	SFY08	SFY09	SFY10	SFY11
Foster Home	63.4%	62.7%	60.8%	62.1%	62.0%	61.2%	60.1%	61.0%	60.1%	62.3%	61.8%	50.0%
Kinship care	5.6%	6.6%	7.4%	6.9%	7.4%	6.4%	6.6%	6.6%	7.2%	6.1%	8.0%	13.2%
Congregate care	22.3%	23.5%	23.8%	24.7%	24.1%	25.1%	26.4%	25.8%	25.7%	25.7%	22.7%	22.2%
Pre-adoptive Home	7.1%	6.0%	7.2%	5.9%	5.9%	6.7%	6.2%	6.2%	6.8%	5.8%	7.3%	14.6%
Other	1.6%	1.2%	0.8%	0.4%	0.6%	0.5%	0.7%	0.3%	0.2%	0.2%	0.1%	0.1%
Total	100.0%	100.0%	100.0%	100.0%	100.0%	100.0%	100.0%	100.0%	100.0%	100.0%	100.0%	100.0%



Placement Categories Over Time - Percentage



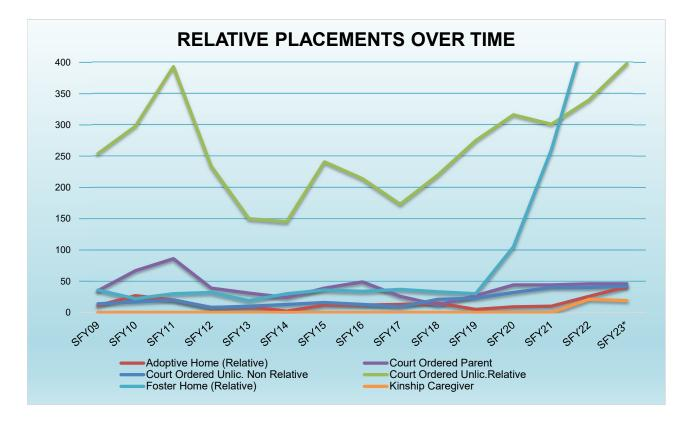
Kinship and Fictive Kinship Placement for Youth in Foster Care on the last day of the State Fiscal

Year

SCDSS - Accountability, Data, and Research (last FY from data from CAPSS on August 1, 2023)

Placement Type	SFY09	SFY10	SFY11	SFY12	SFY13	SFY14	SFY15	SFY16	SFY17	SFY18	SFY19	SFY20	SFY21	SFY22	SFY23*
Adoptive Home (Relative)	11	27	20	8	9	2	12	12	13	15	5	9	10	26	41
Court Ordered Parent	35	67	86	39	31	24	39	49	26	12	27	44	44	46	46
Court Ordered Unlic. Non Relative	14	17	20	8	10	13	16	13	9	21	23	32	40	40	42
Court Ordered Unlic.Relative	254	298	393	234	150	145	241	214	173	220	275	316	301	340	398
Foster Home (Relative)	36	22	30	32	19	30	36	34	37	33	30	105	260	467	486
Kinship Caregiver														21	19
TOTAL Children in Foster Care	350	431	549	321	219	214	344	322	258	301	360	506	655	940	1,032

For the purposes of this report, "Adoptive Home (Relative)" is counted both as a "RELATIVE PLACEMENT" and as an "ADOPTIVE PLACEMENT."

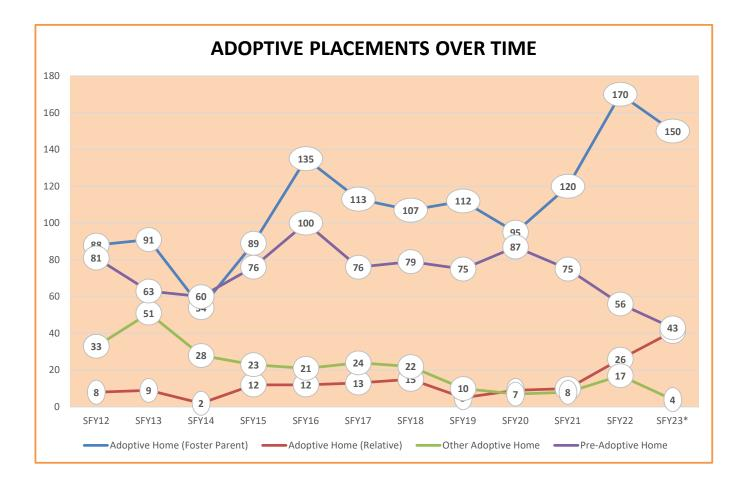


Adoptive Placement Types for Youth in Foster Care on the last day of the State Fiscal Year

SCDSS - Accountability, Data, and Research (last FY from data from CAPSS on August 1, 2023)

Placement Type	SFY09	SFY10	SFY11	SFY12	SFY13	SFY14	SFY15	SFY16	SFY17	SFY18	SFY19	SFY20	SFY21	SFY22	SFY23*
Adoptive Home (Foster Parent)	134	148	324	88	91	54	89	135	113	107	112	95	120	170	150
Adoptive Home (Relative)	11	27	20	8	9	2	12	12	13	15	5	9	10	26	41
Other Adoptive Home	56	43	101	33	51	28	23	21	24	22	10	7	8	17	4
Pre-Adoptive Home	109	138	120	81	63	60	76	100	76	79	75	87	75	56	43
TOTAL Children in Foster Care	310	356	565	210	214	144	200	268	226	223	202	198	213	269	238

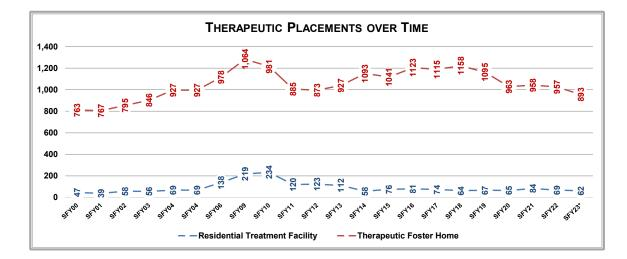
For the purposes of this report, "Adoptive Home (Relative)" is counted both as a "RELATIVE PLACEMENT" and as an "ADOPTIVE PLACEMENT."



Therapeutic Placement Types for Youth in Foster Care on the last day of the State Fiscal Year

SCDSS - Accountability, Data, and Research (last FY from data from CAPSS on August 1, 2023)

Placement Type	SFY00	SFY01	SFY02	SFY03	SFY04	SFY04	SFY06	SFY09	SFY10	SFY11	SFY12	SFY13	SFY14	SFY15	SFY16	SFY17	SFY18	SFY19	SFY20	SFY21	SFY22	SFY23*
Residential Treatment Facility	47	39	58	56	69	69	138	219	234	120	123	112	58	76	81	74	64	67	65	84	69	62
Therapeutic Foster Home	763	767	795	846	927	927	978	1,064	981	885	873	927	1093	1041	1123	1115	1158	1095	963	958	957	893
TOTAL Children in Foster Care	810	806	853	902	996	996	1,116	1,283	1,215	1,005	996	1,039	1,151	1,117	1,204	1,189	1,222	1,162	1,028	1,042	1,026	955



Please also see the report on placement types for all youth who are ISCEDC approved.